EFFECT OF BIOCHAR WITH AND WITHOUT PHOSPHORUS FERTILIZERS ON PHOSPHORUS FRACTIONS, WHEAT YIELD AND MICROBAL BIOMASS CARBON IN ALKALINE SOIL

E. Mahmoud⁽¹⁾, M. Ibrahim⁽¹⁾, Lamyaa Abd El-Rahman⁽²⁾ and Asmaa Khader⁽²⁾

⁽¹⁾ Department of soil and water science, Faculty of agriculture, Tanta University, Egypt ⁽²⁾ Soil, Water and Environment Res. Inst., Agric. Res. Center, Giza. Egypt * Corresponding author email: <u>esawy.rezk@agr.tanta.edu.eg</u>

Received: Aug.	9,	2018	Accepted: Aug. 16,	2018
----------------	----	------	--------------------	------

ABSTRACT: The present work was carried out to investigate the effect of biochar and phosphorus fertilizer application, on phosphorus fractions, soil microbial biomass carbon in alkaline soil during two seasons for wheat (Triticum aestivum L. cv. Gemmiza) in field experiments. Phosphorus was added at 0%, 50%, 100% and 150% P of recommended P fertilizers, with or without biochar at a rate of 10 t h⁻¹ arranged in a randomized complete block design with three replicates. Results showed that the wheat grain yield increased by 56 to 69% in plots treated with the interaction of biochar and P mineral during the 2015 and 2016 growing seasons. Sequential extraction of the biochar-treated with P revealed that HCI-P decreased, whereas others fractions increased with increasing P rate. The results of this study reveal that the co- application of biochar with inorganic P can be a promising strategy to improve soil productivity and soil quality in alkaline soil.

Key words: Phosphorus fractions; Biochar; Soil quality; Vertisol; Wheat yield.

INTRODUCTION

In arid and semi-arid regions, soils are low in organic matter (<1%) and plant available nutrients. Although the total amount of P in the soil may be high, it is not meeting the nutritional requirements of crops (Mohamed et al. 2000), because in the soil more than 80% of the P becomes immobile and unavailable for plant uptake because of adsorption, precipitation, or converted to the organic form (Holford 1997). Phosphorus (P) is one of the main growing plants, limiting nutrients although it is abundant in soils in both inorganic and organic forms. Use of mineral P fertilizers and biochar can be a promising strategy to improve soil fertility and increase the efficiency of the use of P fertilizers in alkaline soils (Gunes et al. 2014). Agricultural waste is a great importance to soil quality by recycling of these as biochar (Widowati & Asnah 2014). Biochar is become as a simple technology that can provide multiple environmental benefits when added to soil, including long-term carbon sequestration (C) and increased P use efficiency in soil (Woolf et al. 2010). (Mahmoud et al. 2017) found that phosphate in availability of soils increased with biochar applied as soil amendments. Several studies have explained that the biochars applied in the soil could enhance P availability in soils and decrease P fixation (Novak et al. 2009; Silber et al. 2010; Chintala et al. 2014). Moreover, the biochar application could decrease P loss of applied P fertilizers during the leaching, as a result, reducing the pollution risk in the water and soils (Laird et al. 2010 & Kumari et al. 2014). Biochar has the potential to

increase P availability by nutrient inputs, increasing CEC, or altering soil pH (Enders *et al.* 2012; Jones *et al.* 2012 & Yuan *et al.* 2011).

P fraction is important to assess the P status of soils and to study the chemistry of soils that influence environmental and soil quality. In general, the P distribution in the soils examined that after Headley fraction; more than 40% of P remained in the residual fraction in all soils (Turner *et al.* 2005; Condron & Newman 2011). Inorganic P in all fractions increased significantly by P fertilization (Solomon & Lehman 2000). Biochar with fertilizers significantly increased Olsen P and labile P concentrations (Chathurika *et al.* 2016).

Wheat is one of the main important crops for global food security. Cultivated cereal in the world is more than 220 million ha to produce about 670 million tons. In Egypt, wheat is one of the main and strategic crops that have caused a complex problem, especially the gap between high production and consumption. Wheat production in Egypt reached 9.46 million tons in 2012 (covers 40% of our needs), produced from an area of 1.419 million ha (CAPMAS 2014). The aim of this study was to investigate the effects of the co-application of P fertilizers and a biochar on soil P fractionation and wheat yield over two growth seasons in alkaline soil.

MATERIALS AND METHODS Biochar production

Citrus trees pruning biochar used in this study is locally produced using a batch pyrolysis facility at a final temperature (500 °C) with a retention time of 2 h. Biochar samples were ground and sieved <0.5mm, prior to use and characterization. The main characteristics of the biochar are pH (8.09), OC (46.85%) and available nutrients N (1.4 %), P (0.92 %) and K (1.42%), as described in (Table 1).

Field experiment

A field experiment was carried out during the two winter seasons of 2015/2016 and 2016/2017 at Experimental Farm of El-Gemmiza Agric.Res-Station, Res-center, **El-Gharbia** Agric. governorate, Egypt (30° 43 N - 31° 07) to evaluate the effect of biochar along with different P fertilizer rates on phosphorus fractionation, microbial biomass carbon and wheat yield (Triticum aestivum). Soil type was a Vertic Torrifuvents (Gad & Ali 2011). The soil temperature regime of the studied area could be defined as Thermic and soil moisture regimes as Torric, main soil characteristics were shown in (Table 2). Treatments consisted of a factorial combination of four phosphate fertilizer levels (0% P, 50% P, 100% P and 150% P of recommended P fertilizers) and two biochar levels (0.0 and 10 t h⁻¹) arranged in a randomized complete block design with three replicates. The field was plowed and mixed of biochar at 10 t h⁻¹. Plot area was 14 m² (4 m x 3.5 m). Basic application of N and K were applied to all plots i.e. 178 kg N h $^{-1}$ and 57.12 kg K₂O h-1 in the forms of urea (46%N) and potassium sulphate (48% K₂O), respectively. The other usual agronomic processes of wheat plants (variety of Gememiza 9) were practiced. Wheat seeds were sown at the second week of November by using 142.8 kg ha⁻¹ grain rate. Wheat plants were harvested after 190 days of sowing when the grains were reopened. After harvesting, straw and grain weight was recorded by using a weighting balance. Soil samples at a depth of 0-30 cm and 30-60 cm was taken after wheat harvesting from each plot and analyzed for the selected soil chemical properties. The soil samples collected were air-dried and crushed to pass

through a 2 mm sieve for chemical properties. Grain yield was recorded by using weighing balance after harvesting; plants were taken from all plots by randomly selected 1 m^2 .

Parameters	рН (1 : 10)	EC ds m-1 (1 : 10)	ОС %	CEC Cmole 1	kg-	N %	P %	K %	Ca %	Mg %	C/N
Values	8.09	0.52	46.8	30.31		1.4	0.92	1.42	1.5	2.7	33.40
Table (2): The	main pro	perties o	f the s	oil.							
			ι	Jnit		Season 2015 Season 2016					
Soil properties				Soil depth, cm							
					0 -	- 30	30 - 6	60	0 - 30	3() - 60
Particle size	distributi	on									
Sand				%	16	.42	16.	71	16.31	1	16.48
Silt				%	25	.77	27.	37	30.12	2	27.75
Clay				%	57	.81	55.	39	53.57	7	55.57
Texture					cl	ay	cla	iy	clay	,	clay
bulk density			m	g m ⁻³	1.	41	1.	5	1.46		1.51
pH (1:2.5)soi	il and wat	er			7.	97	8.0)9	7.98		8.01
EC soil paste	e extract		d٤	S m⁻¹	1.	32	1.2	23	1.37		1.25
OM				%	1.	38	1.2	23	1.39		1.25
Soluble cation	ons										
Ca			me	eq L⁻¹	6	.4	6.0)1	6.13		6.0
Mg			me	eq L ⁻¹	3	.2	2.	6	3.23		2.51
Na			me	eq L ⁻¹	5	.1	4.8	39	5.29		5.0
К			me	eq L ⁻¹	0.	81	0.	8	0.84		0.8
Soluble anio	ns										
HCO ₃			me	eq L ⁻¹	4.	31	5		4.32		5.14
CO ₃			me	eq L ⁻¹		0	0)	0		0
CI			me	eq L ⁻¹	7.	11	6.8	89	7.22		6.84
SO ₄			me	eq L ⁻¹	4.09		2.41		3.95		2.33
CEC	EC		Cmc	ole kg ⁻¹	46.12		45.01		47.1		45.12
Available nu	trients										
Ν			mg	g kg ⁻¹	4	0	3	3	43		39
Ρ			mg	g kg⁻¹		6	5.0	01	6.01		4.98
К			mg	j kg- ¹	3	00	28	9	313		284

Table (1): The main characteristics of biochar.

Analysis of soil and biochar

The soils were characterized for their chemical physical and properties following standard laboratory procedures (Klute & Dirksen 1986& Page et al. 1982). Soil pH and electrical conductivity (EC) were measured in a saturated soil paste extract and biochar in a water (1:10 biochar: water ratio) usina а pH/conductivity meter. Organic carbon was determined by sulphuric acid and dichromate oxidation according to (Walkley & Black 1934). Soil organic carbon content of the biochar was determined by combustion method (Page et al. 1982). The cations and anions were determined in a saturated soil paste extract as described by (Rhoades 1954). The soil texture was determined using the international pipette method, as described by (Kim 1996). Cation exchange capacity (CEC) was determined by the (1 M NH₄OAc at pH 7.0) method (Jackson 1974). Exchangeable Na and K were measured by the flame photometer (Rich 1965). Total nitrogen (N) was determined by the macro-Kjeldahl method (Page et al. 1982).

Microbial biomass carbon

Microbial biomass carbon (MBC) was determined by the fumigation-extraction technique. Ten grams of soil was fumigated with chloroform (CHCl₃) for 24 h at 25°C, and samples were extracted with 50 ml 0.5 M K₂SO₄ for 30 min on a horizontal shaker at 200 rev min⁻¹ and filtered through paper (Whatman No. 42). Similarly, 10 g soil was extracted for nonfumigation at the same time (Brookes et al. 1985). Soil organic carbon (SOC) in the extracts was measured by the titration method. Then MBC was calculated as: Microbial biomass C = (C_{fumigated} - C_{unfumigated}) x 2.64.

Phosphorus fractionation

Soil samples after harvesting of wheat 2015-2016 season were collected from

each plot at a depth 0 -30 cm and 30-60 cm. the fractionation of P in the soil was carried out the following the sequential extraction, analysis according to (Hedley et al. 1982) procedure and modified by Chen et al. 2000. The extraction was: exchangeable phosphorus extracted by 0.5 g air dried soil with 30 ml NH₄CI (1M) in centrifuge tubes, labile phosphorus by 30 ml of 0.5 M NaHCO3 (pH 8.5), Al and Fe phosphates by 0.1 M NaOHi, Caphosphate by 1M HCl, unlabeled P by 0.1 M NaOHii. All centrifuge tubes used in this process were shaken for 16 h at room temperature, and filtered with Whatman No. 42. The organic P (Po) in NaHCO₃, NaOHi and NaOHii extracts was obtained by digesting 5ml of each extractable with H_2SO_4 and H_2O_2 and calculation as the (Pt mince Pi) of respective extracts. Residual P in soil samples was measured after digestion with (HNO₃-HClO₄). The P concentration in all extracts analyzed calorimetrically with the molybdate-blue method at 880 nm (Murphy & Riley 1962).

- P_T =NH₄Cl+ NaHCO₃+NaOHi+HCl+NaOHii + residual
- P_{o=} NaHCO₃- P_o +NaOHi -P_o+ NaOHii– P_o + residual
- $P_i = NH_4CI + NaHCO_3 P_i + NaOHi P_i + HCI + NaOHi P_i$

Statistical analysis

Values of treatments were analyzed statistically using SAS software (1996). Compare the differences between all values of treatments used Duncan's multiple range tests statistical significance level of P<0.05 was used.

RESULTS AND DISCUSSION

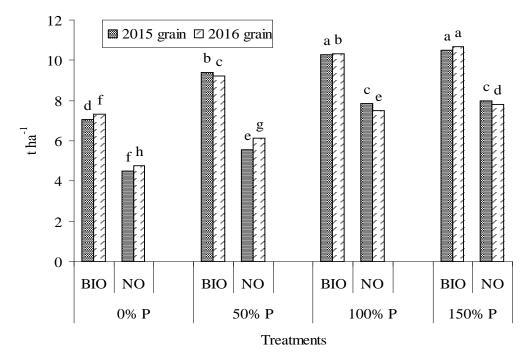
Effect of biochar and different amounts of inorganic P on grain yield of wheat and microbial biomass carbon

Grain yield of wheat

It has been observed that fertilization

of P or combinations between P fertilizer levels and biochar significantly increased grain yield of wheat crops in the growing 2015 and 2016 seasons (Fig. 1). Biochar with 150 % P treatment gave the highest significant increase in the grain yield of wheat compared to other treatments. The interaction between biochar and phosphorus led to above 30 % increase in grain yield compared with the use of the P mineral fertilizer alone. This indicates the ability of the mixed addition of biochar and fertilizer P to maintain soil fertility through an increase in the labile P fraction. Similarly, increases in grain yield of wheat plants with P fertilization and biochar are probably due to improve in soil physical properties and organic matter (Mahmoud et al. 2017). And also, with the addition of biochar, yield increase of plants can be related to soil et quality improvement Azeez al.

2010, Demir et al. 2010), enhance nutrient supply to the plants (Gaskin et al. 2010), and increase microbial biomass and activity in soil (Gunes et al. 2014). Grain vield of wheat in the soil amended not biochar and Ρ did increase significantly between the application at 100% and 150% P. The increase in available phosphorus has increased grain yield. Biochar has been found to alter Ρ availability through its electrostatic repulsion and ion competition (Cui 2011). (Atkinson et al. 2010) reviewed several mechanisms which can enhance availability and plant uptake of P, which led to increase crop productivity after biochar addition to soil. It acts as a source of soluble P salts and exchangeable P forms; soil avoids P precipitation by modifying pН or enhances microbial activity leading to changes in P availability.



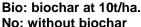


Figure 1. Effect of biochar and different amounts of inorganic P on grain yield of wheat crops in the growing 2015 and 2016 seasons.

Soil microbial biomass carbon

Soil microbial biomass carbon (MBC) in the soil is a good indicator of biological activity of soil, soil guality, and it's generally positively correlated with the soil organic matter (SOM) content and soil pH. Thus, the changes in MBC may lead to changes in organic matter (OM) decomposition and nutrient cycling (Dick et al. 1996 and Caldwell 2005). In general, soil MBC was significantly increased with the application rate of the phosphorus and biochar (Fig 2). The highest MBC was recorded in soil amended with 150% P amended biochar (209.60 mg kg⁻¹). P application, microbial biomass in 0–30 cm soil depth increased by 52%, 49%, and 46% when fertilizer P rates were 50, 100, and 150% P, respectively, (Brendecke et al. 1993) found similar results, noting that the addition of organic carbon and nutrients through sewage sludge increased the population of microbes in the soil, which in turn stimulated enzymatic activity in the soil. The obtained results point out The increase in the MBC is correlated with soil organic matter (R^2 =0.94, p< 0.05, Fig. 3). Microbial biomass increased with biochar addition is due to the presence of labile С fractions, un-pyrolysed feedstocks and biochar have been surfaces supplying nutrients for the microbes (Bruun et al. 2011; Zimmerman 2011,; Luo et al. 2013).The higher in P, C and other nutrients with the phosphorus amended plots could and biochar contribute to increase soil microbial biomass. The co-application of biochar with inorganic P produced up to 1.5 fold more microbial biomass C than either biochar or inorganic P applied alone. (Gichangi et al. 2009) observed the similar results and reported that microbial biomass increased with the coapplication of inorganic P with goat manure in small-holder farms in South Africa.

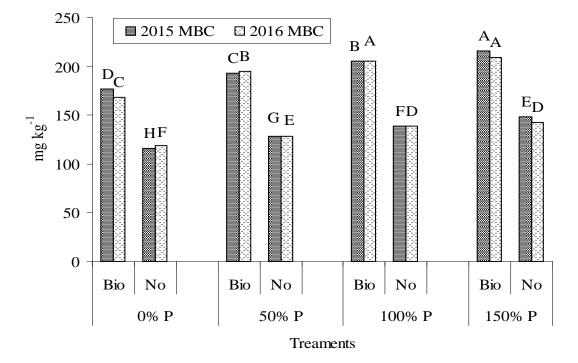
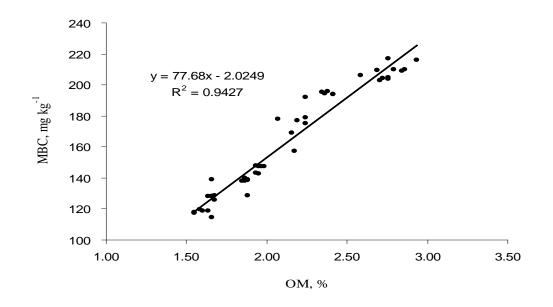


Figure 2. Effect of biochar and different amounts of inorganic P on soil microbial biomass carbon (MBC) in the growing 2015 and 2016 seasons.





Figue 3. Relationship between soil organic matter (SOM) and microbial biomass carbon (MBC)

Phosphorus fractionation

NH₄CI-P (exchangeable phosphorous) significantly increased in soil treated with P fertilizers or in combination with biochar in both two depths (Table 3). NH₄CI fraction Ρ increased with increasing P rates in the plots treated with biochar or without biochar, The NH₄CI-P in the soil amended biochar did not increase significantly between the application at 50%P and 100%P in 30 – 60 depth. Fertilization of P increased significantly NH₄CI-P in both depths. Similarly, (Amaizah et al. 2012) found that the content of water-soluble phosphorus increased with the soil treated with fertilization with mineral phosphorus as compared with the control. This increase is due to the accumulation of P and was influenced by the saturation of free spaces for adsorption of P in soil. The increase of NH₄CI-P in the 30-60 cm depth was lower in the soil treated by biochars with the mineral phosphorus, which could be explained by movement of P along the depth was very limited and slow due to its strong binding (Amaizah et al. 2012).

The NaHCO₃-P labile fraction ranged between 24.95 and 40.65 mg P kg⁻¹, which is equivalent to 11.14% and 12.26% of total P in the growing 2015 season (Table increased Fertilization 3). of Ρ significantly NaHCO₃-P in both depths. Similar results were reported bv (Sharpley & Smith 1983). NaHCO₃-P (labile phosphorus) did not increase significantly in the amended P and biochar plots except 150% P in the 0-30 cm depth and increased significantly in 30 - 60 depth. NaHCO₃-P labile fraction was higher in the amended biochar plots at different P rates than in the unamended biochar plots, except of 150% P in the un-amended biochar plots at 30-60 cm depth.

Phosphate bound to (AI and Fe) were higher in the soil amended biochar (ranged from 7.9 to 18.44 mg P kg⁻¹) than without biochar (ranged from 2.49 to 10.45 mg P kg⁻¹) at two depths (Table 3). Phosphate bound to (AI and Fe) E. Mahmoud, et al.,

Table 3

increased significantly with increasing P rates in the soil amended biochar or without biochar except of 50% P in 0-30 cm depth. In alkaline soils, as in the present case, P is fixed mainly by calcium, while in acidic mineral soils by aluminum and iron (Tunesi 1999). Phosphate bound to (Al and Fe) represented a very small fraction (about 1.25 to 4.24 % without biochar but 3.6 to 5.56 % with biochar) of total P. The hydroxide P (Pi and Po) fraction is considered a moderately labile P (Pi and Po) pools that are bound with amorphous and some crystalline AI and Fe (Tiessen & Moir 2007), with low availability to plants (Cui 2011).

The HCI extractable fraction ranged between 60.74 and 87.48 mg P kg⁻¹, which are equivalent to 18.32 and 32.48% of total P in the amended biochar plots (Table 3). HCI -P decreased nonsignificantly in soil treated with the biochar and P in 0-30 cm depth. In the non-biochar treatments, the HCI extractable increased with increasing P rates in the two depths. Similarly, increases in HC1- P with inorganic P fertilization are most likely due to the effect of exchangeable Ca2+ or Mg2+ which can significantly affect the absorption of P in tropical soils (Smillie et al. 1987) including savanna soils (Agbenin 2003). The content of HCI-P is more than those observed by (Adhami et al. 2007) in calcareous soils of Iran. The difference is due to a type of soils in this study.

NaOHii extractable (unlabeled P) increased significantly with the soil treated by phosphorus and biochar or without biochar in the two depths (Table 3). Unlabeled P concentrations were increased by 19.36% and 32.52% under 50% P in the no-biochar plots at 0-30 cm and 30-60 cm depths, respectively. (Motavalli & Miles 2002) observed the similar results and reported that phosphorus in the NaOH fractions increased significantly above the control with P additions and manure.

Residual P ranged from 66.33to 165.2 mg kg⁻¹ in amended soil with biochar and fertilizer P (Table 3), and accounted for 24.63% to 40.51% of the total P. Residual P increased over the control when the biochar with fertilizer P at 150% were applied in both depths. P application, residual P at 0–30 cm soil depth increased by 40.9%, 44.2%, and 44.9% when fertilizer P rates were 50, 100, and 150% P, respectively.

Total P

In the amended biochar and P plots, total P ranged from 269.3 to 407.8 mg kg⁻¹ (Fig. 4). Biochar contributed about 35% and 20% P_t in the surface and subsurface layers, respectively. Most of the total P in amended biochar was about 28.54% and 28.25% in organic forms and inorganic, respectively. (Hong & Lu 2018) observed the similar and found that that the total P content increased with biochar addition.

The contents of P_t fractions increased after fertilizer P applications as shown in Fig (4), there is significant differences were found between fertilizer P levels and treatment compared to control. (Blackwell *et al.* 2010) studied the effect of biochar and fertilizer in several dry land cropping soils of Australia; they found reduced P fertilizer requirements in biochar addition because biochar itself as source of P a similar manner to the present study.

Inorganic phosphorus

The soil inorganic P constituted between 39-59% of the P_t in all treatments in both depths. Fertilization of P increased significantly inorganic-P in both depths (Fig. 4). Inorganic-P increased with the increasing P rates. These results are in are agreed with

E. Mahmoud, et al.,

(Sharpley & Smith 1983), who found that inorganic P increased with P fertilization applications in cultivated soil. The inorganic P fractions were increased significantly when the biochar was combined with fertilizer P. This indicates the ability of the mixed addition of biochar and fertilizer P to maintain soil fertility through an increase in the labile P fraction (Zhang & MacKenzie 1997). According to (Tisdale & Nelson 1990), concentrated P solution may cause the release of reactive cations such as Ca²⁺, Mg²⁺, Fe³⁺ and Al³⁺ the P in the solution reacts with these cations forming active inorganic P fractions with varving solubility. The observed relatively lower soil inorganic P at 100% and 150% P application may have resulted from higher P concentration in soil solution leading to higher sorption and formation of more complexes with the dissolved cations (Abekoe & Sahrawat 2007). (Schmidt et al. 2011) found that all for fraction increased by phosphorus fertilization.

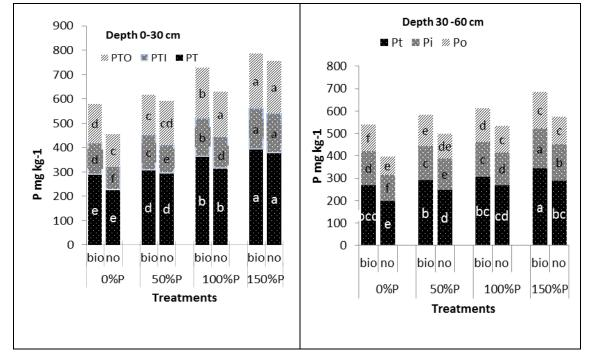


Figure 4. Effect of biochar and different amounts of inorganic P on organic and inorganic P fractions in 0-3- cm and 30-60 cm depths.

Organic phosphorus

Soil Po contents ranged from 120.9 to 165.1 mg kg⁻¹ in the amended biochar and P plots at 0-30 cm depth (Fig. 4). Biochar, along with different P fertilizer applications increased the contents of P_o fraction, there is significant differences were found between fertilizer P levels and biochar compared to control. Biochar contributed about 48% and 21% P_o in the surface and sub-surface layers, respectively. Organic-P increased with the increasing P rates. These results are in are agreeing with (Velásquez *et al.* 2016), who found that organic P increased with P fertilization applications in arable soils. The organic P fractions were increased significantly when the biochar was combined with fertilizer P. Farrell *et al.* 2013 observed the similar results and reported that organic P fractions increased significantly with biochar combined with fertilizer P.

Conclusions

The results demonstrated that the effects of the co-application of fertilizers and a biochar contributed to improving wheat yield, labile P fraction and soil quality in alkaline soil. Coapplication of P fertilizers with biochar significantly increased soil microbial biomass carbon, grain yield of wheat crops and organic and inorganic phosphorus compared to biochar or P fertilizers alone application. labile P fraction ranged between 24.95 and 40.65 mg P kg⁻¹, which is equivalent to 11.14% and 12.26% of total P. increases in the grain yield of wheat crops and microbial biomass carbon in the soil treated by combinations between P mineral and biochar are important for sustainable aood soil properties and soil Therefore, combinations productivity. between P mineral and biochar can be used to improve soil productivity, sequester C and soil quality.

Acknowledgements

The author would like to thank the Laboratory of Soil and Water Sciences, Agriculture faculty, Tanta University, Egypt, for their assistance during this work.

REFERENCES

- Abekoe, M.K. and K.L. Sahrawat (2007). Long-Term Cropping Effect on Phosphorus Fractions in an Ultisol of the Humid Forest Zone in West Africa. *Communications in Soil Science and Plant Analysis* 34: 427-437.
- Adhami, E., H.R. Memarian and F. Rassaei (2007). Relationship between phosphorus fractions and properties of highly calcareous soils. *Soil Research* 45: 255-261.
- Agbenin, J.O. (2003). Extractable iron and aluminum effects on phosphate sorption in a savanna alfisol. Soil Science Society of America Journal 67: 589-595.

- Amaizah, N., D. Cakmak and E. Saljnikov (2012). Fractionation of soil phosphorus in a long-term phosphate fertilization. *Journal of the Serbian Chemical Society* 77: 971-981.
- Atkinson, C.J., J.D. Fitzgerald and N.A. Hipps (2010). Potential mechanisms for achieving agricultural benefits from biochar application to temperate soils: a review. Plant and soil 337: 1-18.
- Azeez, J.O., W. Van Averbeke and A.O. Okorogbona (2010). Differential responses in yield of pumpkin (Cucurbita maxima L.) and nightshade (Solanum retroflexum Dun.) to the application of three animal manures. *Bioresour Technol* 101: 2499-2505.
- Blackwell, M.S.A., P.C. Brookes and N. de la Fuente-Martinez (2010). Chapter 1 -Phosphorus Solubilization and Potential Transfer to Surface Waters from the Soil Microbial Biomass Following Drying–Rewetting and Freezing–Thawing. In: Sparks DL (ed) Advances in Agronomy, pp 1-35. Academic Press.
- Brendecke, J.W., R.D. Axelson and I.L. Pepper (1993). Soil microbial activity as an indicator of soil fertility: longterm effects of municipal sewage sludge on an arid soil. Soil Biology and Biochemistry 25: 751-758.
- Brookes, P., A. Landman, G. Pruden and D. Jenkinson (1985). Chloroform fumigation and the release of soil nitrogen: a rapid direct extraction method to measure microbial biomass nitrogen in soil. Soil biology and biochemistry 17: 837-842.
- Bruun, E.W., H. Hauggaard-Nielsen and N. Ibrahim (2011). Influence of fast pyrolysis temperature on biochar labile fraction and short-term carbon loss in a loamy soil. Biomass and Bioenergy 35: 1182-1189.
- Caldwell BA 2005: Enzyme activities as a component of soil biodiversity: A review. *Pedobiologia* 49: 637-644.

- CAPMAS (2014). Future of Energy in Egypt. Cairo, Egypt: Central Agency for Public Mobilization and Statistics (CAPMAS).
- Chathurika, J.S., D. Kumaragamage and F. Zvomuya (2016). Woodchip biochar with or without synthetic fertilizers affects soil properties and available phosphorus in two alkaline, Chernozemic soils. *Canadian journal* of soil science 96: 472-484.
- Chen, C.R., L.M. Condron, M.R. Davis and R.R. Sherlock (2000). *Plant and Soil* 220: 151-163.
- Chintala, R., T.E. Schumacher and L.M. McDonald (2014). Phosphorus Sorption and Availability from Biochars and Soil/Biochar Mixtures. *CLEAN - Soil, Air, Water* 42: 626-634.
- Condron, L.M. and S. Newman (2011). Revisiting the fundamentals of phosphorus fractionation of sediments and soils. *Journal of Soils and Sediments* 11: 830-840.
- Cui, H-J, MK Wang, M-L Fu and E. Ci (2011). Enhancing phosphorus availability in phosphorus-fertilized zones by reducing phosphate adsorbed on ferrihydrite using rice straw-derived biochar. Journal of Soils and Sediments 11: 1135-114
- Demir, K., O. Sahin, Y. Kadioglu, D. Pilbeam and A. Gunes (2010). Essential and non-essential element composition of tomato plants fertilized with poultry manure. Scientia Horticulturae 127: 16-2
- Dick, R.P., D.P. Breakwell and R.F. Turco (1996). Soil enzyme activities and biodiversity measurements as integrative microbiological indicators. Methods for assessing soil quality, 247-27
- Enders, A., K. Hanley, T. Whitman, S. Joseph and J. Lehmann (2012). Characterization of biochars to evaluate recalcitrance and agronomic performance. *Bioresour Technol* 114, 644-653.

- Farrell, M., L.M. Macdonald, G. Butler, I. Chirino-Valle and L.M. Condron (2013). Biochar and fertiliser applications influence phosphorus fractionation and wheat yield. *Biology and Fertility* of Soils 50: 169-178.
- Gad, A-A and R. Ali (2011). Creation of GIS digital land resources database of the Nile delta, Egypt, for optimal soil management. *Procedia-Social and Behavioral Sciences* 19: 641-650.
- Gaskin, J.W., R.A. Speir and K. Harris (2010). Effect of Peanut Hull and Pine Chip Biochar on Soil Nutrients, Corn Nutrient Status, and Yield. *Agronomy Journal* 102: 623.
- Gichangi, E.M., P.N.S. Mnkeni and P.C. Brookes (2009). Effects of goat manure and inorganic phosphate addition on soil inorganic and microbial biomass phosphorus fractions under laboratory incubation conditions. Soil Science and Plant Nutrition 55: 764-771.
- Gunes, A., A. Inal and M.B. Taskin (2014). Effect of phosphorus-enriched biochar and poultry manure on growth and mineral composition of lettuce (Lactuca sativaL .cv.) grown in alkaline soil. Soil Use and Management, 30(2): 182-188.
- Hedley, M.J., J. Stewart and B. Chauhan (1982). Changes in inorganic and organic soil phosphorus fractions induced by cultivation practices and by laboratory incubations 1. Soil Science Society of America Journal 46: 970-976
- Holford, I. (1997).: Soil phosphorus: its measurement, and its uptake by plants. *Soil Research* 35: 227-240.
- Hong, C. and S. Lu (2018). Does biochar affect the availability and chemical fractionation of phosphate in soils? *Environ Sci Pollut Res Int.*
- Jackson, D.N. (1974). Personality research form manual, research psychologists press.

Biochar with and without phosphorus fertilizers affects on phosphorus......

- Jones, D.L., J. Rousk, G. Edwards-Jones, T.H. DeLuca and D.V. Murphy (2012). Biochar-mediated changes in soil quality and plant growth in a three year field trial. *Soil Biology and Biochemistry* 45: 113-124.
- Kim, Y., I. Petrov, J. Greene and S. Rossnagel (1996). Development of 111 textures in Al films grown on SiO2/Si (001) by ultrahigh-vacuum primary-ion deposition', Journal of Vacuum Science & Technology A: Vacuum, Surfaces, and Films 346-351.
- Klute, A. and C. Dirksen (1986). Hydraulic conductivity and diffusivity: Laboratory methods. *Methods of soil analysis: part 1—physical and mineralogical methods*, 687-734.
- Kumari, K.G.I.D., P. Moldrup, M. Paradelo and L.W. de Jonge (2014). Phenanthrene Sorption on Biochar-Amended Soils: Application Rate, Aging, and Physicochemical Properties of Soil. *Water, Air, & Soil Pollution* 225.
- Laird, D.A., P. Fleming, D.D. Davis, R. Horton, B. Wang and D.L. Karlen (2010). Impact of biochar amendments on the quality of a typical Midwestern agricultural soil. *Geoderma* 158: 443-449.
- Luo, Y., M. Durenkamp, M. De Nobili, Q. Lin, B.J. Devonshire and P.C. Brookes (2013). Microbial biomass growth, following incorporation of biochars produced at 350 °C or 700 °C, in a silty-clay loam soil of high and low pH. *Soil Biology and Biochemistry* 57: 513-523.
- Mahmoud, E., T. El-Beshbeshy, N.A. El-Kader, R. El Shal and N. Khalafallah (2017). Bio Char Impacts on Physical Properties and Wheat Yield of Salt Affected Soils International Journal of Research and Science publication, 2(1): 1-10.
- Mohamed, S., A. Smouni, M. Neyra, D. Kharchaf and A. Filali-Maltouf (2000). Phenotypic characteristics of root-

nodulating bacteria isolated from Acacia spp. grown in Libya. *Plant and Soil* 224: 171-183.

- Motavalli, P.P. and R.J. Miles (2002). Inorganic and organic soil phosphorus fractions after long-term animal manure and fertilizer applications. *Better Crops* 86, 20-23.
- Murphy, J. and J.P. Riley (1962). A modified single solution method for the determination of phosphate in natural waters. *Analytica chimica acta* 27: 31-36.
- Novak, J.M., W.J. Busscher, D.L. Laird, M. Ahmedna, D.W. Watts and M.A. Niandou (2009). Impact of biochar amendment on fertility of a southeastern coastal plain soil. *Soil science* 174: 105-112.
- Page, A., R. Miller and D. Keeney (1982). Methods of soil analysis. Part 2. Chemical and microbiological properties. American Society of Agronomy. Soil Science Society of America.
- Rhoades, R. (1954). Diagnosis and improvement of saline and alkali soils. *USDA Agriculture Handbook*.
- Rich, C. (1965). Elemental analysis by flame photometry. *Methods of Soil Analysis. Part 2. Chemical and Microbiological Properties: 849-86*
- Schmidt, Michael WI Torn, Margaret S Abiven, Samuel Dittmar, Thorsten Guggenberger, Georg Janssens, Ivan A Kleber, Markus Kögel-Knabner, Ingrid Lehmann, Johannes Manning, David AC : Persistence of soil organic matter as an ecosystem property. Nature 478- 479.
- Sharpley, A.N., S.J. Smith and L.W. Reed (1983). Selected properties of paired virgin and cultivated soils from major land resource areas, Agricultural Experiment Station, Division of Agriculture, Oklahoma State University.
- Silber, A., I. Levkovitch and E. Graber (2010). pH-dependent mineral release

and surface properties of cornstraw biochar: agronomic implications. *Environmental science & technology* 44: 9318-9323.

- Smillie, G., D. Curtin and J. Syers (1987). Influence of Exchangeable Calcium on Phosphate Retention by Weakly Acid Soils 1. Soil Science Society of America Journal 51: 1169-117
- Solomon, D. and N. Lehman (2000). Loss of phosphorus from soil in semi arid northern Tanzania as a result of cropping: evidence from sequential extraction and 31P-NMR spectroscopy. *European Journal of Soil Science* 51: 699-708.
- Tiessen, H. and J. Moir (2007). Characterization of available P by sequential extraction, in Carter, M. R., Gregorich, E. G. (eds.): Soil Sampling and Methods of Analysis. CRC Press, Boca Raton FL, USA, pp. 293–306
- Tisdale, S. and W. Nelson (1990). Soil fertility and effect of magnesium sources on the yield and chemical composition of crops. Michigan Agric. Experimental Sta. *Bull Press, Michigan American* 1990: 29-31.
- Tunesi, S., V. Poggi and C. Gessa (1999). Phosphate adsorption and precipitation in calcareous soils: the role of calcium ions in solution and carbonate minerals. *Nutrient Cycling in Agroecosystems* 53: 219-227.
- Turner, B.L., B.J. Cade-Menun, L.M. Condron and S. Newman (2005). Extraction of soil organic phosphorus. *Talanta* 66: 294-306.

- Velásquez, G., M. Calabi-Floody and P. Poblete-Grant (2016). Fertilizer effects on phosphorus fractions and organic matter in Andisols. *Journal of soil science and plant nutrition* 16: 294-309.
- Walkley, A. and I.A. Black (1934). An examination of the Degtjareff method for determining soil organic matter, and a proposed modification of the chromic acid titration method. *Soil science* 37: 29-38.
- Widowati, W. and A. Asnah (2014). Biochar Can Enhance Potassium Fertilization Efficiency and Economic Feasibility of Maize Cultivation. Journal of Agricultural Science 6.
- Woolf, D., J.E. Amonette, F.A. Street-Perrott, J. Lehmann and S. Joseph (2010). Sustainable biochar to mitigate global climate change. *Nat Commun* 1: 56.
- Yuan, J.H., R.K. Xu and H. Zhang (2011). The forms of alkalis in the biochar produced from crop residues at different temperatures. *Bioresour Technol* 102: 3488-3497.
- Zhang, T.Q. and A.F. MacKenzie (1997). Changes of phosphorous fractions under continuous corn production in a temperate clay soil, *Plant and Soil* 192: 133-139.
- Zimmerman, A.R., B. Gao and M-Y Ahn (2011). Positive and negative carbon mineralization priming effects among a variety of biochar-amended soils. *Soil Biology and Biochemistry* 43: 1169-1179.

تاثير اضافه البيوشار مع التسميد الفوسفاتي على مفصلات الفسفور محصول القمح و الكتله الميكروبيه بالاراضي القلوية

عيسوي قاسم محمود(١) ، محمود ابراهيم ابو زيد(١) ، لمياء عبد الرحمن جاد(٢) ،

اسماء محمد خضر (٢) (⁽⁾ قسم علوم الاراضى ، والمياه كليه الزراعه ، جامعه طنطا ، مصر. (^{۲)} معهد بحوث الاراضي والمياه والبيئه ، مركز البحوث الزراعيه ، الجيزه ، مصر.

الملخص العربى

اجريت تجربه حقليه لدراسه تاثير البوشار و مستويات مختلفه من التسميد الفوسفاتي على مفصلات الفسفور والكتل الميكروبيه في التربه و محصول القمح في موسم ٢٠١٦/٢٠١٥ و ٢٠١٧/٢٠١٦ وذلك بالاضافه سوبر فوسفات الكالسيوم بمعدل • في الميه • • في المية مية في الميَّه و • • ١ في الميه من المعدل الموصى بها من التسميد الفوسفاتي سواء باضافته منفردا او خليطا مع البيوشار بمعدل (١٠ طن/الهكتار) في نظام القطع العشوائيه الكاملة في ثلاث مكررات لكل معامله وقد اوضحت النتائج ان زياده محصول القمح بمعدل الى ٦٩ في الميه في المعاملات بخليط البيوشار والفسفور وكذلك اعطى خليط البيوشار والفسفور اعلى كتله ميكروبية بمقدار واحد ونصف مره عن اضافة الفسفور أو البيوشار منفردا . وبتقدير مفصلات الفسفور في المعاملات بخليط البيوشار والفسفور تبين انها تعطى انخفاضا في الفسفور المرتبط بالهيدروكلوريك (HCL-P) بينما باقي المفصولات زادت بزياده التسميد الفوسفاتي اضافه البيوشار ساهمت بالزياده حوالي ٨ ٤ في الميه ٢١ في الميه في الفسفور العضوي في الطبقه السطحيه وتحت السطحيه على التوالي مفسرات الفسفُور العضويه وغير العضويه زادت معنويا باضافة البيوشار مع التسميد الفوسفاتي عما اذا تم اضافه التسميد الفوسفاتي منفردا هذه النتائج تبين ان اضافه البيوشار مع التسميد الفوسفاتي تمثل استراتيجيه افضل لتحسين جوده التربه في الاراضي القلويه.

أسماء السادة المحكمين أد/ ناصــــر إبراهيـم كمــال كلية الزراعة – جامعة طنطا أ.د/ صلاح عبدالمجيد رضوان كلية الزراعة – جامعة المنوفية